

# SERIES AK 9200 SINGLE STAGE REGULATOR FLOW RATES TO 2,000 SLPM (71 SCFM)

- SS 316 construction
- High performance / high flow
- Cleaned for O<sub>2</sub> service
- ♦ 3/4 inch port size
- Tied diaphragm design
- ◆ Vacuum to 300 psig (21 bar) inlet
- Machined from bar stock
- Diffusion resistant metal diaphragm
- Field repairable
- Knob LOTO option (refer to AP KL data sheet)
- Installation and operating instructions available at <u>www.aptech-online.com</u> in the Tech Briefs section



## **ENGINEERING DATA**

# **Operating Parameters**

Source pressure

AK 9200 vacuum to 300 psig (21 bar)

Delivery pressure
 AK 9202 1 to 30 psig (0.07 to 2 bar)
 AK 9206 2 to 60 psig (0.14 to 4 bar)
 AK 9210 2 to 100 psig (0.14 to 7 bar)
 AK 9215 5 to 150 psig (0.34 to 10 bar)

Proof pressure 150% of operating pressures

Burst pressure 300% of operating pressures

### **Other Parameters**

Inlet /outlet connectors 3/4" NPT or compression Flow coefficient, Cv 1.6 Internal volume  $2.2 \text{ in}^3 (36 \text{ cm}^3)$   $-40^{\circ} \text{ to } +160^{\circ}\text{F} (-40^{\circ} \text{ to } +71^{\circ}\text{C})$  Leak rate  $1 \times 10^{-9} \text{ sccs}$ 

Supply pressure effect 7 psig per 100 psig source pressure change

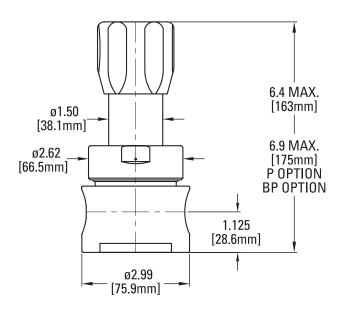
#### MATERIALS OF CONSTRUCTION

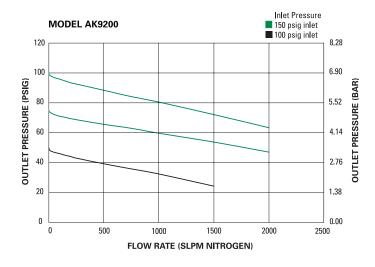
Body, nozzle Poppet Diaphragm Seat **AK 9200 S** SS 316L SS 316

Ni-Cr-Mo alloy / UNS N06022

PFA

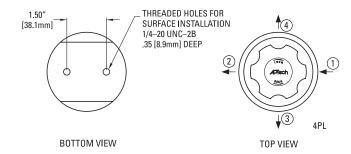
All specifications subject to change without notice.





All dimensions in inches (mm). Metric dimensions are for reference only.

# **Porting Configurations**



NOTE: Ports, other than 1 and 2, are only available 1/4 inch NPT.

CAUTION: Product selection is the sole responsibility of the user, regardless of any recommendations or suggestions made by the factory.

The user shall make selections based upon their own analysis and testing with regard to function, material compatibility and product ratings.

Proper installation, operation and maintenance are also required to assure safe, trouble free performance.

ORDERING INFORMATION					
AK 9210	S	4PL	12 12	0 V3	P
Series	Material	Ports	1 2	3 4	Options
			Ports	Ports (Gauge/Accessory)	
AK 9202 = 1-30 psig (0.07 to 2 bar)	S = Stainless steel (SS)	4PL = 4 ports	12 = 3/4 inch NPT	0 = No gauge or	P = Panel installation*
AK 9206 = 2-60 psig (0.14 to 4 bar)			12T = 3/4 inch	device installed	BP = Bonnet vent port
AK 9210 = 2-100 psig (0.14 to 7 bar)			compression	V3 = 30-0-30 psig/bar	KL = Knob LOTO (refer to
AK 9215 = 5-150 psig (0.34 to 10 bar)				1 = 30-0-100 psig/bar	AP KL data sheet)
				2 = 0-200 psig/bar	
				NOTE: Designations required for all four ports.	*Panel hole 1.56" diameter.

AP Tech has product options and variations which are not documented in data sheets. If you have a model number that is not defined by the ordering information, please consult the factory or your local representative.